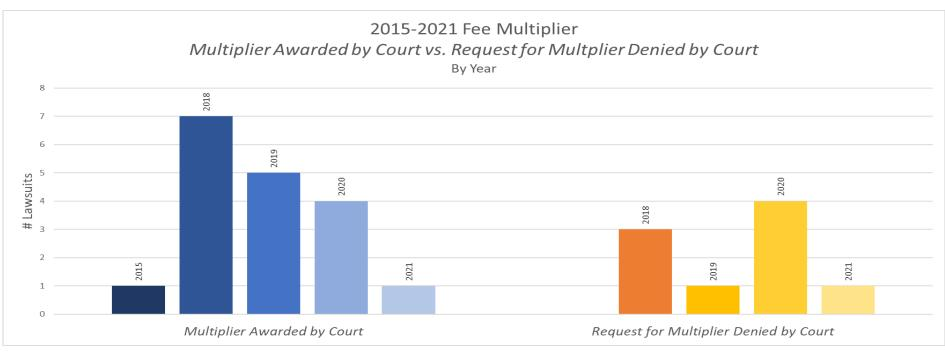
Claims Committee Meeting, June 30, 2021 Board of Governors Meeting, July 14, 2021

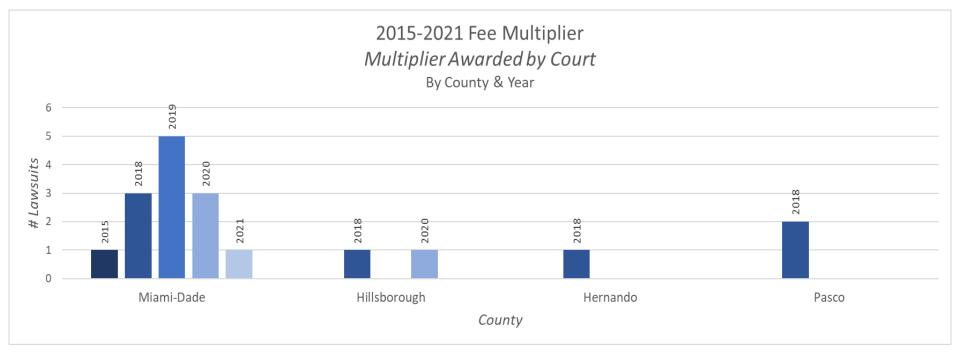
Addendum to Litigated Claims Update

Fee Multipliers Awarded 2015-2021 (based on Fee Order Date) Updated through 4/30/2021



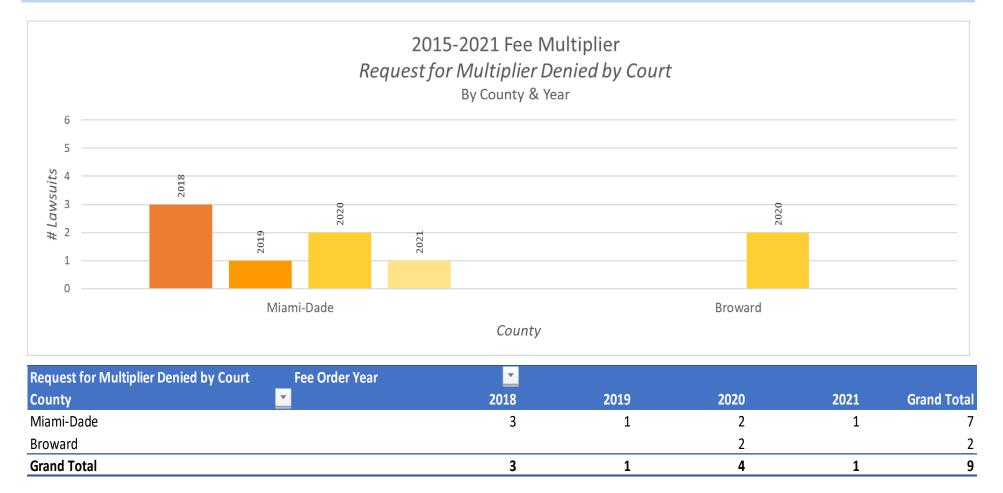
Muliplier Awards vs. Muliplier Denied							
by Court	Fee Order Year	•					
Outcome 🗾		2015	2018	2019	2020	2021	Grand Total
Multiplier Awarded by Court		1	7	5	4	1	18
Request for Multiplier Denied by Court			3	1	4	1	9
Grand Total		1	10	6	8	2	27



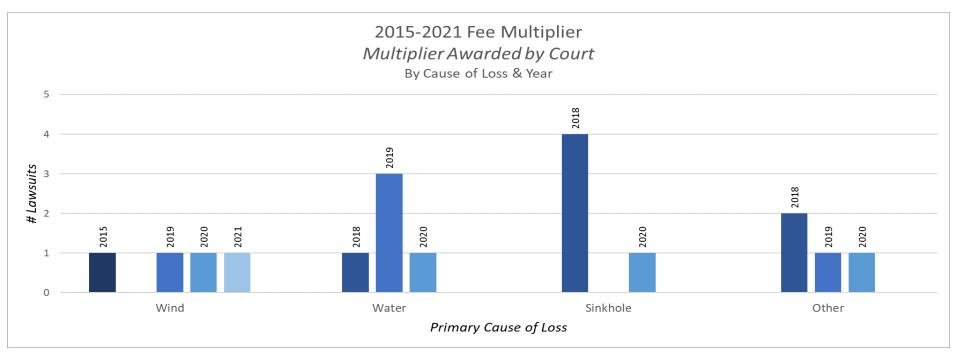


Muliplier Awarded by Court	Fee Order Year	×					
County	*	2015	2018	2019	2020	2021	Grand Total
Miami-Dade		1	3	5	3	1	13
Hillsborough			1		1		2
Hernando			1				1
Pasco			2				2
Grand Total		1	7	5	4	1	18



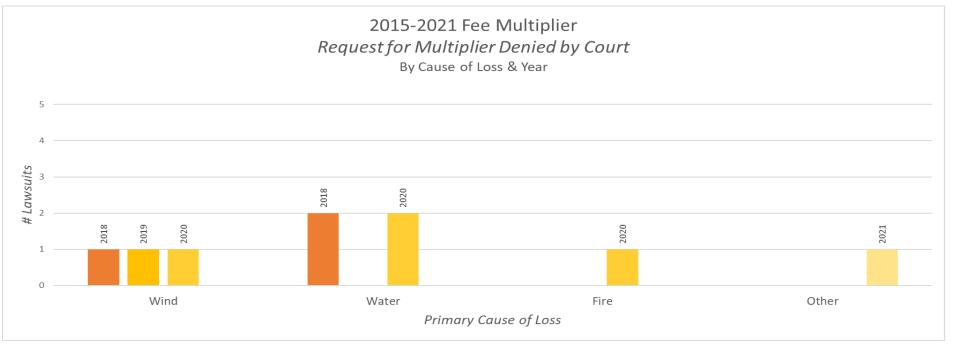






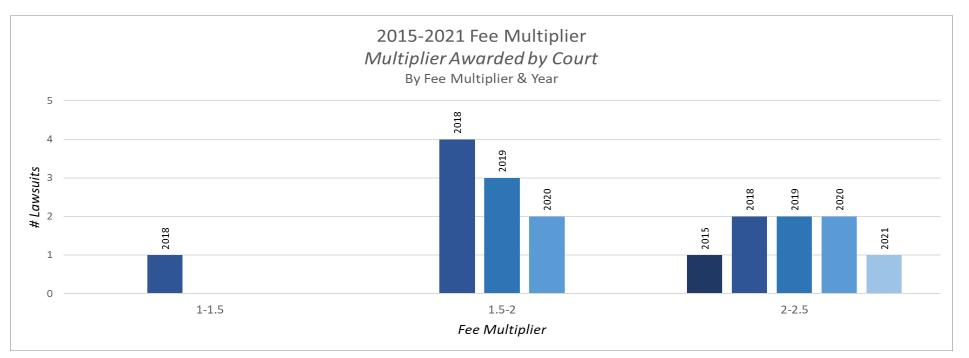
Muliplier Awarded by Court		Fee Order Year	•					
Primary Cause of Loss	*		2015	2018	2019	2020	2021	Grand Total
Wind			1		1	1	1	4
Water				1	3	1		5
Sinkhole				4		1		5
Other				2	1	1		4
Grand Total			1	7	5	4	1	18





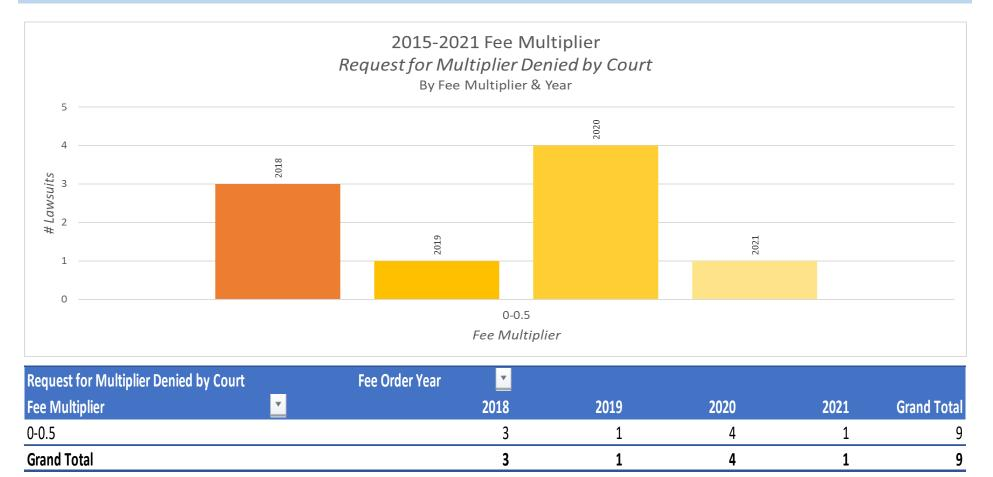
Request for Multiplier Denied by Court	Fee Order Year 🛛 🗾				
Primary Cause of Loss	2018	2019	2020	2021	Grand Total
Wind	1	1	1		3
Water	2		2		4
Fire			1		1
Other				1	1
Grand Total	3	1	4	1	9





Muliplier Awarded by Court		Fee Order Year	×					
Fee Multiplier	*		2015	2018	2019	2020	2021	Grand Total
1-1.5				1				1
1.5-2				4	3	2		9
2-2.5			1	2	2	2	1	8
Grand Total			1	7	5	4	1	18







Claims Committee Meeting, June 30, 2021 Board of Governors Meeting, July 14, 2021

Award % of Indemnity

2015-2021 Fee Muliplier Awarded by Court		
Trial Resolutions	Lowest	Highest
Multiplier Awarded	1.10	2.50
Fee Awarded (includes Multiplier)	\$43 <i>,</i> 691.25	\$744,830.00
Fee Award as % of Indemnity	150%	2036%

2015-2021 Fee Award After Multiplier as a Percen	t of Indemnity
Date of Fee Order	Sum of %
9/15/2015	718%
1/23/2018	128%
1/24/2018	491%
3/2/2018	158%
3/9/2018	401%
3/26/2018	33%
4/6/2018	359%
4/20/2018	158%
6/14/2018	150%
10/11/2018	1070%
11/20/2018	300%
2/12/2019	2036%
3/5/2019	511%
3/14/2019	398%
6/6/2019	1586%
7/29/2019	105%
8/23/2019	1079%
1/17/2020	364%
1/28/2020	636%
5/11/2020	528%
7/3/2020	0%
7/20/2020	190%
8/10/2020	1236%
8/19/2020	875%
8/20/2020	308%
1/4/2021	264%
2/19/2021	245%



Claims Committee Meeting, June 30, 2021 Board of Governors Meeting, July 14, 2021

Fee Multiplier Appeals

2015-2021 Muliplier Awarded by C	ourt - Appeals							
	Plaintiff Counsel %							
					Fee After	Fee Awarded	Appeal	
MatterName	Appeal Result	ĭ County	🗾 Indemnity	🗾 Fee Multiplier	🗾 Multiplier	🗾 /Indemnity Paid	🚽 Add'l Award	🗾 Appeal Multiplie
Laguerre, Agosta vs. Citizens	Affirmed - Plaintiff	Miami-Dade	\$16,757.58	2.00	\$120,250.00	718%	\$0.00	0.00
Martinez, Luis Rene vs Citizens	Affirmed - Plaintiff	Miami-Dade	\$60,000.00	1.50	\$239,040.00	398%	\$0.00	0.00
Pedrero, Reynaldo vs Citizens	Affirmed - Plaintiff	Miami-Dade	\$35,000.00	2.01	\$712,677.15	2036%	\$0.00	0.00
Rodriguez, Daniel & Carola Ruit vs Citizens	Affirmed - Plaintiff	Hillsborough	\$84,316.83	1.75	\$259,975.63	308%	\$0.00	0.00
DeFreitas, Luis A/A/O Vanessa Gomez vs. Ci	tiz Dismissed without Prejudice	Miami-Dade	\$75,000.00	1.50	\$118,150.00	158%	\$0.00	0.00
Delgado, Osvaldo vs Citizens	Pending	Miami-Dade	\$37,566.94	2.00	\$99,200.00	264%	\$0.00	0.00
Casanas, Joseph vs Citizens	Pending	Miami-Dade	\$35,000.00	1.80	\$127,440.00	364%	\$0.00	0.00

2015-2021 Request for Multiplier D	enied by Court - Appeals							
					Plaintiff Counsel	%		
					Fee After	Fee Awarded	Appeal	
MatterName 🗾	Appeal Result	🗾 County	🗾 Indemnity	🗾 Fee Multiplier	Multiplier 🗾	🗾 /Indemnity Paid	🕂 Add'l Award	📕 Appeal Multiplie
Gonzalez, Mayco, Leslie & Jose M. vs Citizens	Affirmed - Defendant	Miami-Dade	\$19,000.00	0.00	\$19,947.00	105%	\$0.00	0.00
Alvarez, Isabel vs Citizens	Dismissed without Prejudice	Miami-Dade	\$40,000.00	0.00	\$13,125.00	33%	\$0.00	0.00

